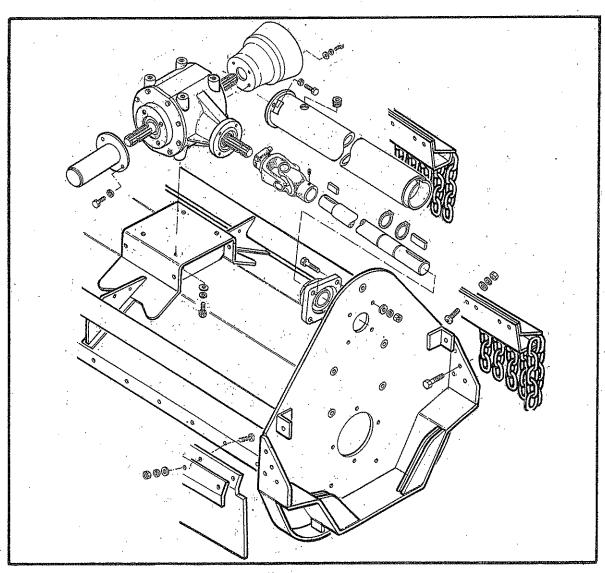
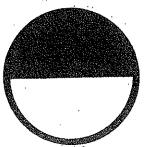
Merlin HD 250 5275

Spare parts







For best performance ...

USE ONLY GENUINE McCONNEL SERVICE PARTS

To be assured of the latest design improvements purchase your 'Genuine Replacements' from the 'Original Equipment Manufacturer'

McCOWEL LIMITED

Through your local Dealer or Stockist

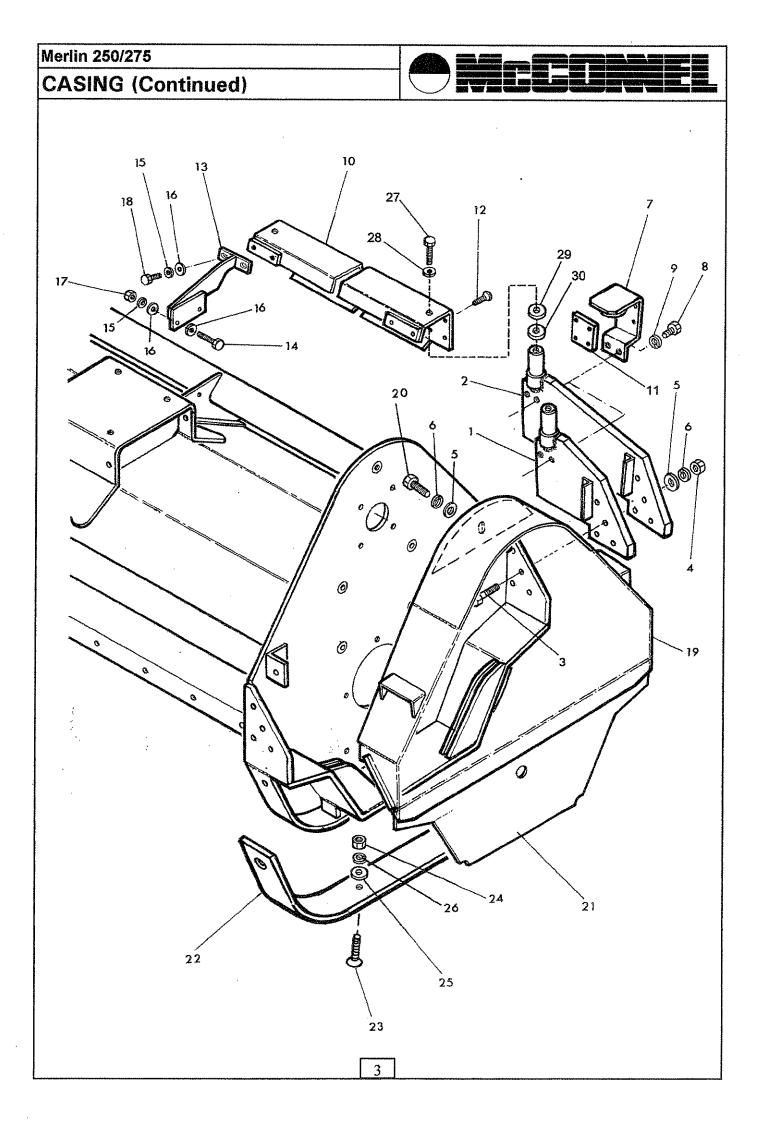
Always quote:

- Machine Type
- Serial Number
- Part Number

Design improvements may alter some of the parts listed in this manual – the latest part will always be supplied when it is interchangeable with an earlier one.



Ref	Part No.	Qty	Description
			CASING ASSEMBLY 250 CASING ASSEMBLY 275
1	42416.03	1	Casing 250
	42416.04	1	Casing 275
2	42696.01	1	
3	93 13 097		Setscrew M16 x 45
4	01 00 106	4	
5	91 00 207	4	
6 7	42694.02	1	Gearbox input guard
8	42668.02 93 13 056		Gearbox through shaft stub guard Setscrew M12 x 25
9	91 00 106		Plain washer dia 12
10	91 00 206		Spring washer dia 12
11	42538.01		P.T.O. joint
12	42468.03	1	
	42468.04	1	Drive shaft - 275
13	42527.02	1	Drive key 12 x 8 x 70
	42527.03	1	Drive key 10 x 8 x 40
	04 01 240	2	External circlip dia 40
16	42465.03	1	Shaft guard - 250
4 (7)	42465.04	1	Shaft guard - 275
17	85 82 035	2	Blanking plug 3/4 BSPT
18 19	03.008.01 92 13 086	. 1	Flange bearing Bolt M12 x 40
20	91 43 006		Care residence mut M12
21	42508.03	4 2	Front chain skirt - 250
	42508.02	2	Front chain skirt - 275
22	42508.04	· <u>1</u>	
23	93 00 152	as req	
24	91 13 004	as req	Hexagon nut M8
	91 00 104		
26	91 00 204		- - - ·
27	42499.03	1	
	42499.04	1	-
28	42500.03	2	
29	42500.04 42500.05	2	· ` • • • • • • • • • • • • • • • • • •
30	42695.01	· 1	
30	±2000.01	ulia	mount and front mount clockwise
	42695.02	1	
			mount anti clockwise
	42695.05	· 1	
			mount and front mount clockwise
	42695.04	1	
	r		mount anti clockwise



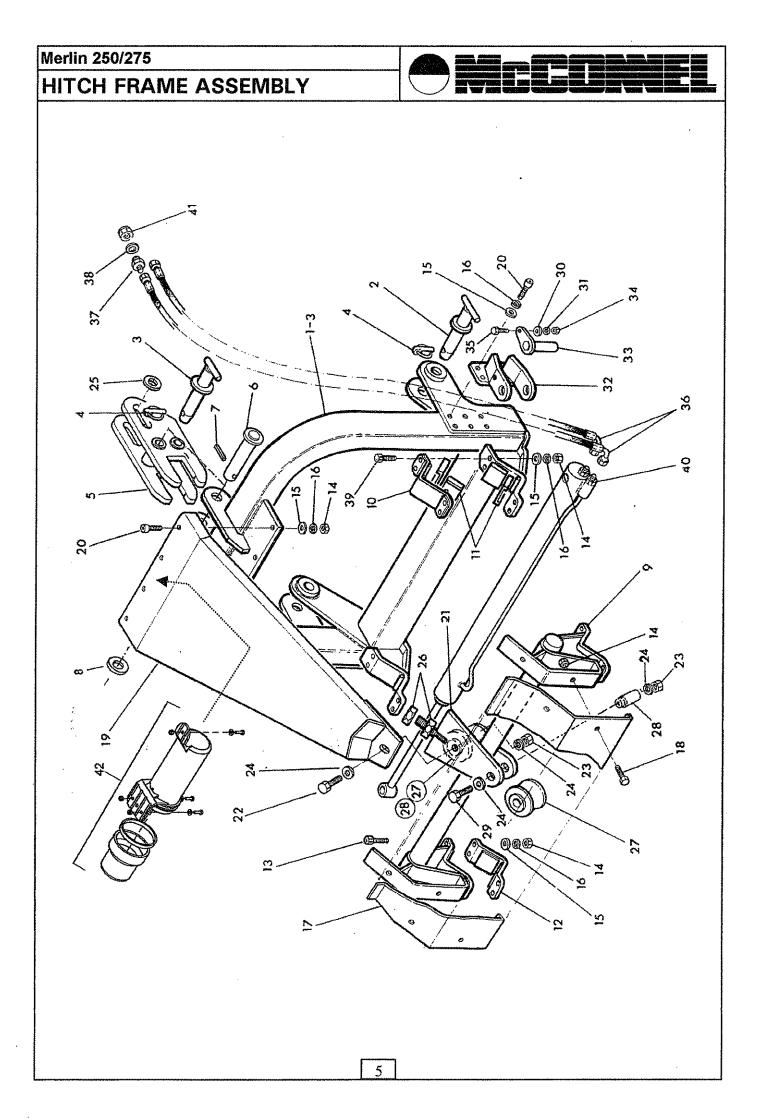
Merlin 250/275

CASING (Continued)



Ref	Part No.	Qty		Description
		•		CASING ASSEMBLY 250 - continued
	•			CASING ASSEMBLY 275 - continued
1	42454.02	1		Cylinder rod bracket - 250
2	42454.03	1		Cylinder rod bracket - 275
3	92 00 030	4		Bolt
4	91 00 027	4		Hexagon nut
5	91 00 106	5		Plain washer
6	91 00 206	5		Spring washer
7	42666.02	1	*	Rod retaining bracket - machines up to 12/03
8	93 13 035	2	*	Setscrew - machines up to 12/03
9	91 00 205	2	*	Spring washer - machines up to 12/03
10	42665.01	1		Cylinder rod guard
11	42665.04	1	*	Guard retaining pad - machines up to 12/03
12	93 33 013	4	*	Screw - machines up to 12/03
13	42665.03	1		Guard mounting bracket
14	93 13 054	2		Setscrew
15	91 00 204	4		Spring washer
16	91 00 104	6		Plain washer
17	91 13 004	2		Hexagon nut
18	93 13 034	2		Setscrew
19	42593.01	1		Belt guard - upper
20	93 13 056	1		Setscrew
21	42466.02	1		Belt guard lower
22	42657.01	1		Wear skid
23	93 53 085	8		Screw - countersunk
24	91 13 005	8		Hexagon nut
25	91 00 105	8		Plain washer
26	91 00 205	8		Spring washer
27	93 13 055	1	**	Setscrew - machines 12/03 onwards
28	91 00 205	1	**	Spring washer - machines 12/03 onwards
29	42666.04	1	**	Spacer - machines 12/03 onwards
30	42666.03	1	**	Spacer - machines 12/03 onwards

NOTE: Components * are replaced by components ** on machines built after 12/03



Merlin 250/275

HITCH FRAME ASSEMBLY

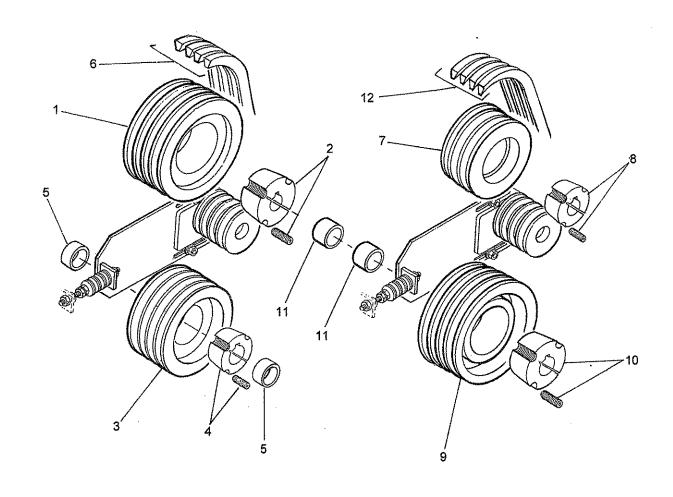


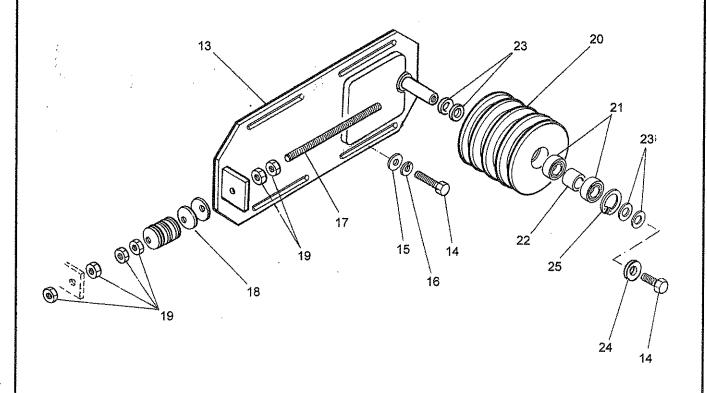
R	ef Part No.	Qty	Description
			HITCH FRAME ASSEMBLY
	1 42417.01	1	Hitch frame
	2 42516.01	2	Hitch pin - lower
	3 42515.01	1	Hitch pin - upper
4	4 04 31 217	3	Linch pin
	5 42800-01	1	Top hitch knuckle
	42509.01	1	Knuckle pivot pin
·	7 04 45 540	1	Roll pin
	8 01 00 109	1	Plain washer
	9 42423.01	1	Support bar
1	0 42418.01	2	Clamp - hitch frame
1	1 42419.01	8	Slider bearing
1	2 42445.01	2	Clamp - support bar
1	3 92 13 086		Setscrew
1	4 91 13 006	18	Self Locking nut
1	5 91 00 106		Plain washer
1	6 91 00 206	30	Spring washer
1	7 42656.01	1	Support wheel guard
1	8 93 13 056	4	Setscrew
ŀ	9 42424.02	1	Support wheel frame
2	93 43 076	4	Capscrew
2	1 42446.02	1	Support wheel bracket
L .	2 92 13 247	. 1	Bolt
2	3 91 .43 007	7 2	Self Locking nut
F .	4 01 00 106		Plain washer
2	5 01 00 109	1	Plain washer
	6 91 13 008		Hexagon nut
S .	7 42447.01	2	Support wheel
2	8 43063.01	2	Slide wheel spindle
1	9 92 13 227		Bolt
3	0 91 00 105		Plain washer
3	1 91 00 205	1	Spring washer
i e	2 42453.02	1	Mounting bracket - sideshift ram
	3 41691.01	1	Pivot pin - sideshift ram
i .	4 91 13 005		Hexagon nut
3	5 92 13 075	1	Bolt
•	6 85 31 433	2	Hose $3/8$ BSP x 63 " long
3	7 60 00 112	2	Adaptor
3	8 86 50 104		Bonded seal
t	9 92 13 096		Setscrew
ž	0 42492.01	1	Sideshift ram assembly
\$	1 85 82 054	1	Hose blanking cap 1/2" BSP - not illustrated
1	2 46505.02	1	Manual holder assembly - comprising of:
Ì	46505.01	1	Literature holder
	46503.01	1	Spacer
	9313043	3	Setscrew
	9143003	3	Self locking nut
	9100103	3	Flat washer
	-		

MERLIN 250 & 275

Drive









Ref	Part No.	Qty	Description
			DRIVE ARRANGEMENT - 540 RPM
1 2 3 4 5	42539.07 42541.01 42539.02 42541.02 42526.03 10 20 802	1 1 1 2 1	Drive pulley Taper lock bush Driven pulley Taper lock bush Spacer 15 Belt set (4)
			DRIVE ARRANGEMENT - 1000 RPM
7 8 9 10 11 12	42539.05 72 90 016 42539.07 42541.02 42526.03 10 20 803	1 1 1 2 1	Drive pulley Taper lock bush Driven pulley Taper lock bush Spacer 15 long Belt set (4)
	The following	items are	common to both drive arrangements
15 16 17 18 19 20 21 22 23	42467.02 93 13 056 91 00 106 91 00 206 42736.01 05.398.02 91 13 006 42630.01 01.083.01 42526.05 42535.01 05.234.01	15 4 4 1 8 6 1 2 1 4 1	Tensioner bracket Setscrew M12 x 25 Plain washer dia 12 Spring washer dia 12 All thread M12 x 210 Disc springs Hexagon nut M12 Idler pulley Bearing Spacer Locating washer Washer
25	01.072.02	1	Internal circlip dia 1 7/8"

ROTOR ASSEMBLY ₾.



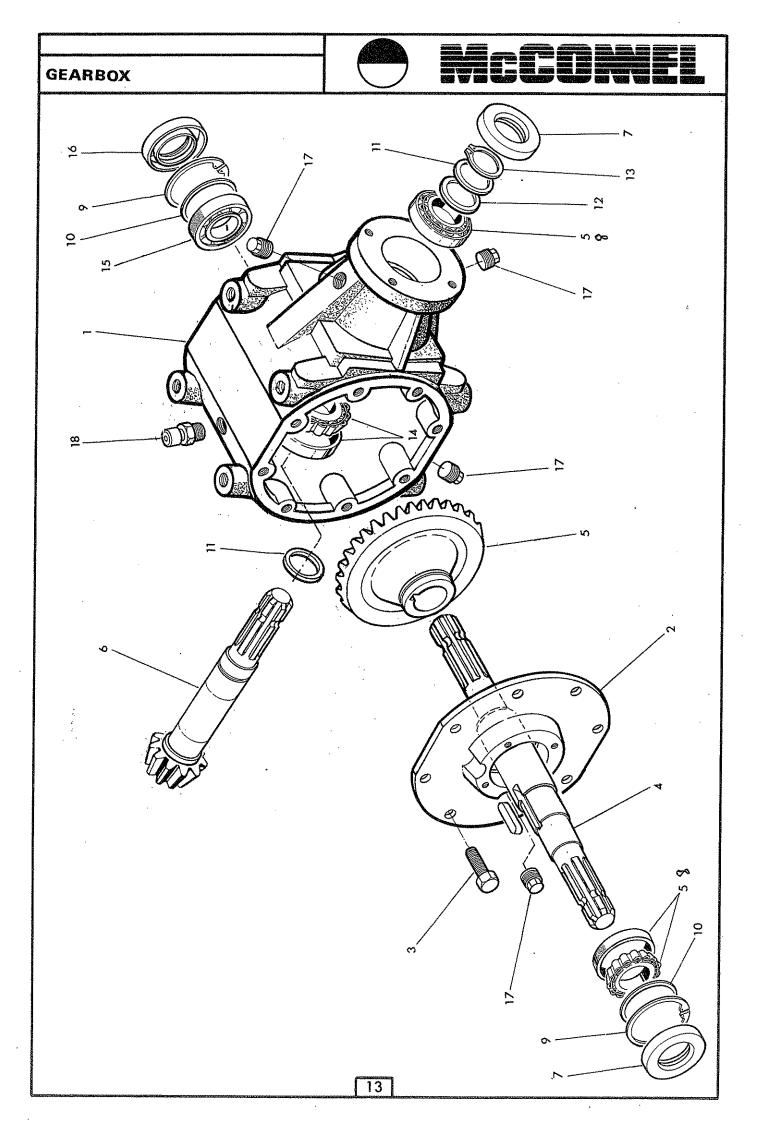
Ref	Part No.	Qt	Y	Description
		250	275	
				ROTOR AND BEARING ASSY
	42420.15 42420.14 42420.12 42640.01 42640.02 10 20 525 92 00 027 91 00 024 42679.02 42679.01 93 53 066 91 43 006 91 00 206 04.163.04 42659.01 06.909.01 04.11.285 42470.01 42681.01	1 1 28 28 28 1 1 8 8 8 2 4 4 2 2 1	1 1 32 32 32 1 1 8 8 8 2 4 4 2 2	Rotor assembly - 250 clockwise Rotor assembly - 275 clockwise Rotor assembly - 275 anti clockwise Rotor - 250 Rotor - 250 Rotor - 275 Flail c/w nut & bolt Special bolt M16 x 1.5p x 95 Special nut M16 x 1.5p Bearing housing - drive end Bearing housing - free end Screw countersunk M12 x 30 Hexagon nut M12 Spring washer - dia 12 Bearing Collar seal Spacer seal Internal circlip dia 85 Spacer Pulley retaining washer
16 17	04.252.01 42662.01	1 2	1 2	Shaft washer Special screw M16
18	91 00 207	2	2 2	Spring washer dia 16
.19 20	05.953.03 42661.02	2 1	2 1	Greaser M10 straight Bearing cover - free end
21	42527.01	1	1	Drive key 14 x9 x 65

ROLLER ASSEMBLY

REAR ROLLER ASSEMBLY



				· · · · · · · · · · · · · · · · · · ·
REF.	QT	ΓY.	PART No.	DESCRIPTION
	250	275		REAR ROLLER ASSEMBLY
	1	n/a	42421.03	250 ROLLER ASSEMBLY - comprising of:
	n/a	1	42421.04	275 ROLLER ASSEMBLY - comprising of:
1	1	1	42955.11	ROLLER 250
2	1	1	42955.14	ROLLER 275
3	1	1	42422.01	ROLLER BRACKET - L/H
4	1	1	42422.02	ROLLER BRACKET - R/H
5	2	2	04.164.04	SEAL
6	3	3	0411262	INTERNAL CIRCLIP
7	2	2	42954.01	BEARING
8	2	2	05.234.01	WASHER
9	2	2	9300148	SCREW - BUTTON HEAD
10	2	2	9100206	SPRING WASHER
11	2	2	41851.02	BEARING RETAINER
12	8	8	0901161	GREASER
13	6	6	9293086	COACH BOLT
14	6	6 .	9163006	SELF-LOCKING NUT
15	6	6	9100106	PLAIN WASHER
16	6	6	9100206	SPRING WASHER

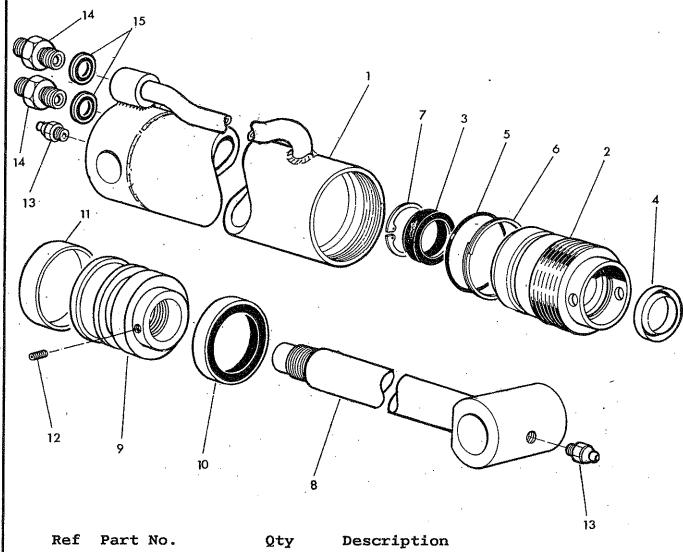




Ref	Part No.	Qty	Description
	42696.01		GEARBOX ASSEMBLY
1	80 13 551	1	Casing
2	80 13 556	1	Cover
3	93 13 055	8	Setscrew M10 x 25
4	80 13 560	1	
5	80 13 554	1	Crown wheel gear
б	80 13 563	1	Pinion shaft gear
7	80 13 558	2	Seal
8	80 13 555	2	Bearing
9	80 13 557	2	
10	80 13 552	2	Shim
11	80 13 561	2	Shim
12	80 13 565	· 1	Shim
13.		ī	Circlip
14	80 13 562	ī	Bearing
15	80 13 553	1	Bearing
16	80 13 567	1	-
			Seal
17	80 13 559	4	Plug
18	80 13 568	1	Filler breather

SIDESHIFT RAM





Description

42492.01

SIDESHIFT RAM ASSEMBLY

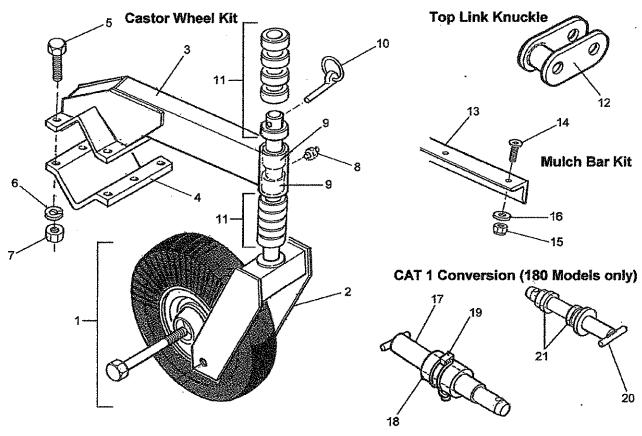
١.	•		
1	42492.31	1	Barrel
2	71 36 312	· 1	Gland housing
3	86 29 148	1	Gland seal
4	86 29 149	1	Rod wiper
5	86 00 306	1	0 ring
6	86 09 306	1	Anti extrusion ring
7	04 16 240	1	Internal circlip dia 40
8	42492.35	1	Piston rod
9	71 20 368	1	Piston
10	86 29 156	1	Piston seal
11	86 29 157	1	Guide ring
12	93 63 023	1	Grub screw M6 x 12
13	09 01 121	2	Greaser 1/8 BSP straight
14	03.028.01	2	Union 3/8 BSP MM restricted
15	86 50 103	2	Bonded seal 3/8 BSP

86 99 190

SEAL KIT

OPTIONAL EXTRAS





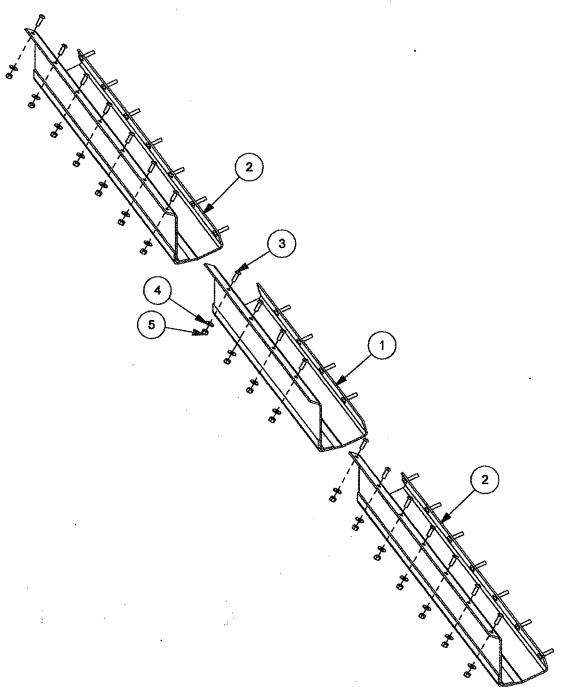
REF.	QTY.	PÁRT No. 1020520	DESCRIPTION CASTOR WHEEL ASSEMBLY
1	2	1020519	Wheel Assembly - comprising of:
-	1	1020531	Tyre & Wheel Rim Assembly
	1	1020532	Wheel Hub Assembly
2	1	42961.02	Wheel Castor
3	. 1	42961.04	Mounting Bracket
	1	42961.05	Mounting Bracket - opposite hand
4	2	42961.03	Clamp
5	8	9213096	Setscrew
6 7	8 8	9100206	Spring Washer
7 ;	8	9113006	Hexagon Nut
8	2	0901121	Greaser
9	4	02.771.10	Bush
10	2	00.372.01	Linch Pin
11	20	07.546.01	Spacer
12	1	42455.01	TOP LINK KNUCKLE
13	1	42763.03	MULCH BAR KIT - 250 Models
	1	42763.05	MULCH BAR KIT - 275 Models
14	as reg'd	9300151	Screw - Socket Button Head
15	as reg'd	9163005	Self-Locking Nut
16	as reg'd	9100105	Plain Washer
		42853.01	CAT 1 CONVERSION - 180 Models only
17	2	42853.10	Lower Hitch Pin
18	2	42853.32	Sleeve
19	2	0431216	Linch Pin
20	1	42853.11	Top Hitch Pin
21	2	42853.34	Flanged Bush
			16

Merlin 250/275

SUCTION THROAT KIT- Merlin 250



Module: 1020529



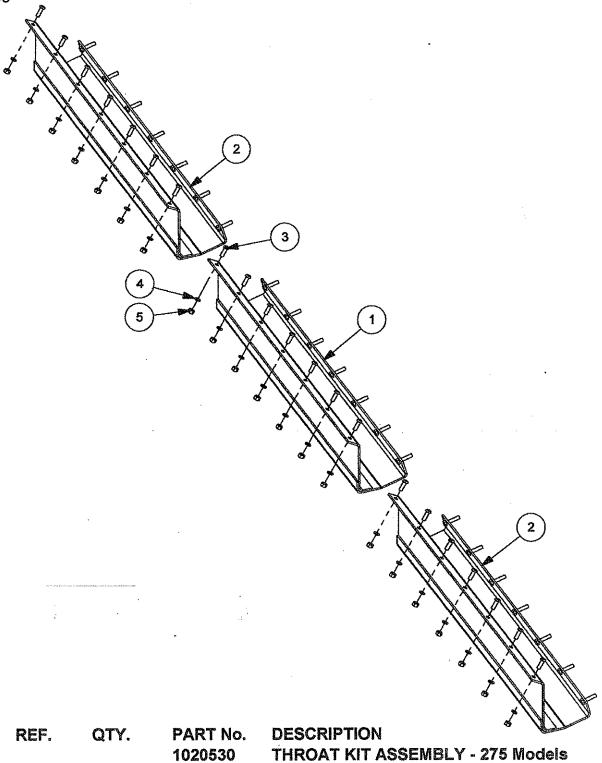
REF.	QTY.	PART No.	DESCRIPTION
		1020529	THROAT KIT ASSEMBLY - 250 Models
1	1	42847.10	Suction Throat
2	2	42847.06	Suction Throat - Merlin
3	18	9300151	Screw - Button Head
4	18	9100104	Flat Washer
5	18	9143004	Self-Locking Nut

SUCTION THROAT KIT- Merlin 275



Module:

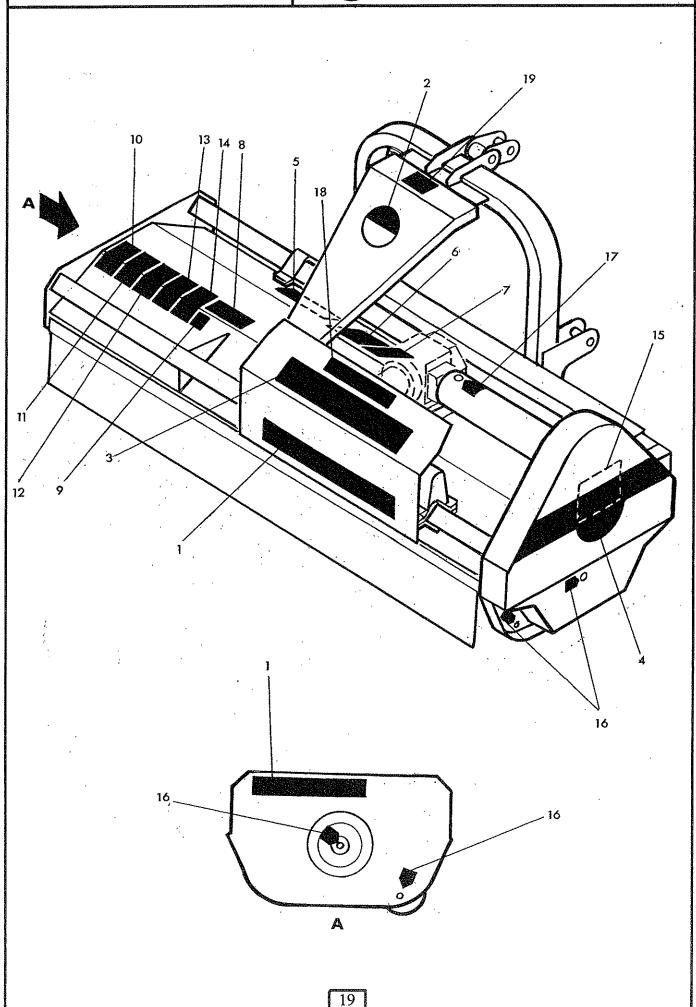
1020530



REF.	QTY.	PART No. 1020530	DESCRIPTION THROAT KIT ASSEMBLY - 275 Me
1	1	42847.12	Suction Throat
2	2	42847.06	Suction Throat
3	21	9300151	Screw - Button Head
4	21	9100103	Flat Washer
5	21	9143004	Self-Locking Nut

STICKERS







Ref	Part No.	Qty	Description
			STICKERS
11 12 13 14 15	12 90 255 12 90 296 42543.31 12 90 455 71 35 295 09.821.20 09.811.01 09.811.02 09.811.05 71 14 481 09.843.05 09.821.10 09.821.17 09.821.18 09.821.18 09.821.15 42543.32 09.810.01 09.810.02 42543.39 42543.38 42543.41 42543.40	1 1 1 1 1 1 1 1 1 1 1 1 1 1 1 1 1	1000rpm - clockwise build 1000rpm - anti clockwise Bolt tightening schedule Lift weight Keep bolts tight Unsupported machine warning Thrown debris warning Switch off warning Read manual Belt tension adjust Grease point - daily Grease point - weekly

